
HAIR EXTENSIONS EXPERT



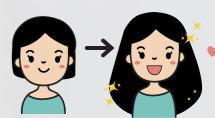
The 4 T's of Hair Extensions

Each "T" represents a critical factor in choosing the right hair extensions



Type

The method of application (Tape In, Keratin Tip, Microbeads, Weft)



2 Thickness

The volume or fullness the extensions add.



3 Texture

The feel and finish of the hair (silky, wavy, curly, etc.)



4 Tone

The color options and how well they blend with natural hair.

"

Who would've thought?
World-class hair extensions in Bali at
a fraction of the price you'd pay back home.

It's a no-brainer!

Get the same premium quality, but without the insane price tag—this is where savvy clients come to level up their look,

fast."

Introduction to Hair Extensions

What Are Hair Extensions?

In simple terms, hair extensions are hair strand made from natural hair that are attached to a person's natural hair to enhance its length, volume, texture, or overall appearance. One of the most popular choices is HairShop.store hair extensions, known for their premium quality and natural look. Here are some key benefits of HairShop hair extensions:

- They provide a completely natural appearance.
- They have the longest lifespan compared to other human hair extensions.
- They are heat-resistant, dye-friendly, and can be styled any way you like.
- They are tangle-free and easy to comb through.
- They offer a silky smooth texture.

5 Reasons to Choose HairShop Hair Extensions

If you're considering hair extensions, especially for short hair, HairShop.store hair is a top choice. However, before making a decision, it's important to consider a few key factors to ensure you get the best results:

Hair Type

You can choose a variety of hair extensions type from the semi permanent such as Weft, Tape-ins, to the more permanent solutions as Keratin bonds in different tips as well as the temporary extensions like Clip-ins and Ponytail extensions. All available in different qualities and shades.

Lifestyle

Whether you're active, enjoy water sports, or have a busy schedule, your lifestyle plays a significant role in how you care for and maintain your extensions. Hair extensions are a long-term commitment, and it's always a good idea to seek expert advice to ensure they fit your lifestyle.

Budget

Investing in quality hair extensions can significantly enhance your confidence and appearance. Whether you're spending a few hundred dollars or more, it's important to see it as an investment in your overall look and well-being.

Matching Color or Texture

Whether your hair is curly, wavy, or straight, ensuring the extensions match your natural texture and color is crucial for a unified look. The perfect blend creates a flawless finish that is nearly indistinguishable from your own hair.

Maintenance

Proper care is essential to maintaining the longevity and appearance of your extensions. Understanding how to look after them will ensure they remain in excellent condition for as long as possible.

In the world of hair extensions, the golden rule is simple:

Perfection in matching is the key to creating a masterpiece.
When you achieve the right blend,
your hair transforms into a true work of art.

What's your hair type?

What's your hair type?

Thin	→ Tape or micro K-Tip
Thick	→ any kind of extensions
Straight Natural	→ Indonesian Hair
Very Straight	→ Premium
Curly	→ Need to custom made

How many packs of extensions do you need?

What's your goal?

Add Volume?	\rightarrow	Need 100gr
Add Length	\rightarrow	Need 150gr
Add Volume + Length	$\overline{}$	Need 150ar - 200ar

What type of extensions suits you best?

What's your lifestyle?

Office girl, housewive	\rightarrow	tape, weft
Doing water sport (1x week)	\rightarrow	You fit with k-tip or microbeads
Gym everyday Watersport everyday	\rightarrow	You fit with k-tip or microbeads
Often do ponytail	\rightarrow	You fit with k-tip
Party girl and lazy to commit	\rightarrow	You fit with clip-ins and ponytail

What's best for your budget?

What's your budget?

Reasonable budget → Indonesian Hair

Hair only start from K-Tip Rp.1.500.000/ pack Weft Rp. 2.000.000/ pack

Big Spent on Hair

→ Premium Hair

Hair only start from K-Tip Rp. 2.750.000/pack Tape Rp. 3.200.000/pack

K-TIP EXTENSIONS

HAIR shop.



Keratin tip extensions are a long-lasting option, suits for clients who love water sports, comfortable when you do ponytail.

TAPE EXTENSIONS



Tape extensions are more discreet and can last for several weeks. They are also great for those with fine or thin hair as they lay flat against the scalp.

WEFT EXTENSIONS





Weft extensions are great for those with thick hair as they can support the weight of the extensions.

CLIP-INS EXTENSIONS & PONYTAIL



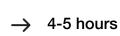


Clip-in & Ponytail extensions are a popular option as they are easy to apply and remove, making them ideal for those who want to switch up their look without committing to a long-term change. However, they are not suitable for those with fine or thin hair as they can be bulky & visible.

Installation Time

HAIR shop.





I-Tip

use microbeads (no hot tools)







4-5 hours

U-Tip V-Tip

use keratin glue





1,5 - 2 hours

Tape

use double sided tape







3 hours

Weft

sew the hair, without hot tools







30 minutes

Clip-Ins







10 minute

Lifespan and Maintenance



I-Tip



use keratin glue

2-3 months.

With little maintenance



I-Tip



use microbeads (no hot tools)

2-3 months.

Can be moved closer to the scalp at 2 months. Hair can be re-used.



U-Tip



V-Tip



use keratin glue

2-3 months.

With little maintenance



Tape



use double sided tape

6-8 weeks OR 4-6 weeks if you swim a lot.

Depending on how often you shampoo. Hair can be re-used.



Weft



2 months.

Can be moved
closer to the
scalp at 2 months.
Hair can be re-used.

sew the hair, without hot tools

How to Maintain Your Hair Extensions



Never sleep with wet extensions. loose braid at night



Use sulphate free shampoo



Wash hair max 1-2 times a week



Always apply heat protections spray



Brush up to 3 times a day. From the bottom to the root



Minimize the use of hot styling tools



Do proper oiling on your hair extensions



Schedule maintenance every 6-8 weeks

Recommended Products for Hair Extensions



Sulfate Free **Shampoo & Conditioner**

Sulfate-free shampoo & conditioner for hair extensions are absolutely critical for your haircare routine. Using these products will help you avoid frizz, hair breakage, and generally unhealthy, dry hair.



Hair Oil

The hair oil is rich in avocado and grapeseed oils that offer a conditioning and nourishing effect from the lengths to the ends of the hair. This professional multi-care oil

restores shine and suppleness to dry, damaged hair types whilst improving hair manageability.



Hair Mask

Use hair mask to nutritive your extensions everytime you wash your hair



Silk Pillowcase

The smooth texture allows the fabric to glide against your hair cuticles, producing less friction than coarser fabrics that are more likely to snag hair. While silk does not outright prevent bedhead, the reduced friction can result in less tangling, frizziness, and breakage.



Wet Brush

We recommend Wet Brush as your daily brush. Good to have two: one for home and the small one to put inside your bag, so you can brush your hair anywhere.



Silk Scrunchies

A silk scrunchie can prevent hair frizz and damage, lessen hair loss, maintain hairstyles overnight, prevent headaches, and provide an aesthetic touch to accessorize an outfit.

Tips Swimming with Extensions




Tips #1 Wear Swim Cap

One of the primary reasons for wearing a swim cap is to protect your hair from the harsh effects of chlorinated water and other pool chemicals, particularly chlorine. Chlorine, while essential for maintaining pool hygiene, can strip your hair from its natural oils



Tips #2 Prepare Bottle Spray

Step 1.
Mix some conditioner with water inside the bottle.
Spray your hair with conditioner +water



Loose Braids

Step 2.
After spray all over your hair, make a loose braids.
Now you're ready to swim.

www.hairshop.store



DENPASAR

HairShop Denpasar Open 10am-6pm

Jl. Nakula No.7, Pemecutan Kelod, Denpasar Barat, Bali 80119

WhatsApp +62 813 3896 6331

Email book@hairshop.store



CANGGU

HairShop Canggu Open 10am-6pm

Tegal Gundul Square Jl. Pantai Berawa No.52 Unit 10 Tibubeneng, Kec. Kuta Utara, Badung, Bali 80361

WhatsApp 62 81 1389 8819

Email hairshopcanggu@gmail.com

FOR EVERYONE

